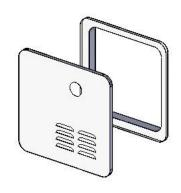
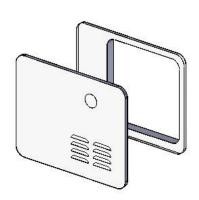
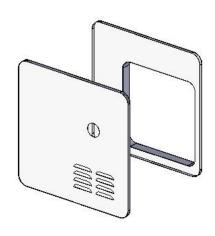


GSHW-2 CONVERSION DOORS







DOOR/FLANGE ASSEMBLY
Part #2GWHD - POLAR WHITE
Part #2GWHDB - BLACK

For new installations.

Also applicable conversion door for replacing Suburban 6-gallon water heater.

DOOR/FLANGE ASSEMBLY CONVERSION Part #2GWHDA6 - POLAR WHITE

Applicable conversion door for replacing Atwood 6-gallon water heater.

DOOR/FLANGE ASSEMBLY CONVERSION Part #2GWHDAS10 – POLAR WHITE

Applicable conversion door for replacing Atwood or Suburban 10-gallon water heater.

NOTE: GSWH-2 DOORS ARE NOT COMPATIABLE WITH EARLIER GIRARD WATER HEATER MODELS GWHW-1 & GSWH-1M