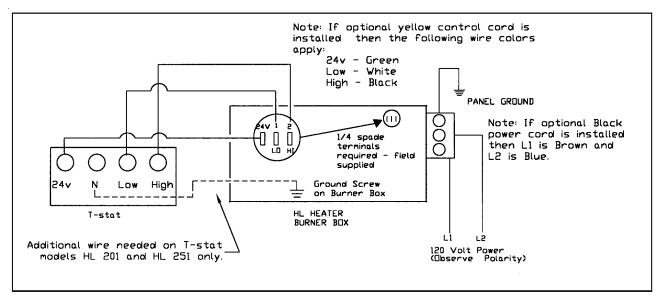
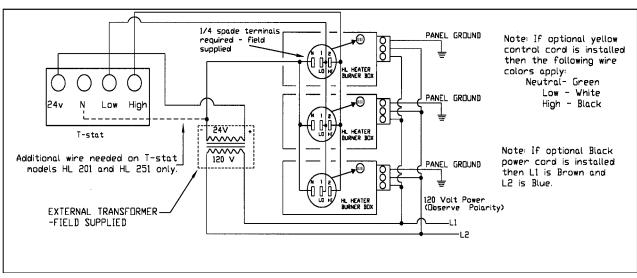
Typical Field Wiring Diagrams With Thermostat Control

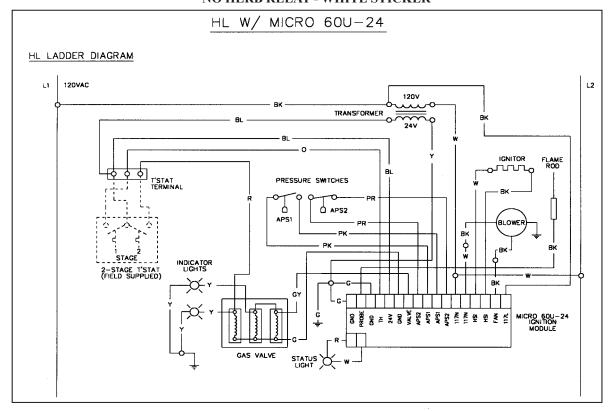
HL-2 Series, without HLRB (white sticker) relay board. 24V supplied from an internal transformer. For controlling single heaters on a single control.

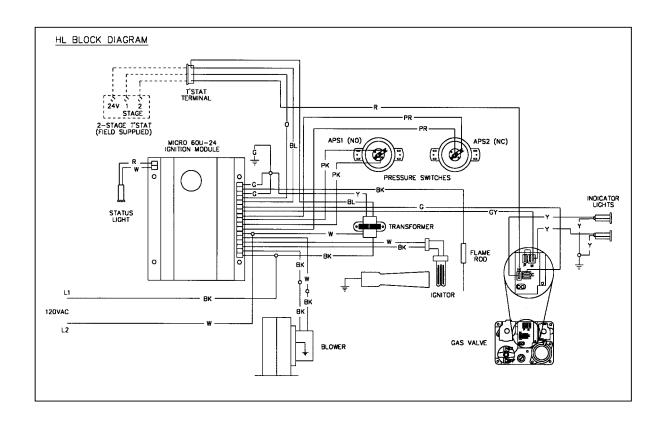


HL-2 Series, with HLRB (orange sticker) relay board. 24V supplied from external field supplied 40 VA transformer. For controlling multiple heaters on a single control. Required in common vent applications.



WIRING DIAGRAMS FOR HEATERS <u>WITH</u> MICRO 60 ADD-ON CIRCUIT BOARD NO HLRB RELAY - WHITE STICKER





WIRING DIAGRAMS FOR HEATERS WITH HLRB RELAY AND MICRO 60 INSTALLED ORANGE STICKER, FIELD SUPPLIED TRANSFORMER

