

Wireless Remote Control for ALL DELUXE and STANDARD Models

Remove Protective Film from Display Screen



FAN ON & POWER OFF

Press this button:

- To start the fan
- To turn the fan off
- To exit Auto Mode



VENT LID POSITION

Press this button to open or close the vent lid.

• While the fan is running in Manual Mode press once to close the vent lid and enter "Ceiling Fan" Mode.

Note: This button is not active in Auto Mode.

Note: If the fan loses 12volt RV power or power is removed from the fan, use the knob located at the ceiling to manually open or close the vent lid if desired.



AIR EXHAUST / INTAKE

Press this button to reverse the fan from intake or exhaust.

Note: In Auto Mode, the fan direction is automatically positioned to Exhaust, but may be overridden and changed to Intake by depressing this key.



FAN AUTO MODE

Press this button to enter Auto Mode

- Auto Mode allows the fan lid to automatically open and the fan motor to operate as
 dictated by the thermostat set point temperature. Once the cabin temperature cools and
 reaches the set point temperature, the fan lid will close and the fan motor will shut off.
- Pressing this button while in Auto Mode will shut off Auto Mode, close the vent lid and shut off the fan motor.



THERMOSTAT SET TEMPERATURE

TEMP + ~ Press this button to INCREASE the Set Temperature for Auto Mode.

TEMP - ~ Press this button to DECREASE the Set Temperature for Auto Mode.

Note: The thermostat ranges is from 29°F to 99°F or -2°C to 37°C. To change from Fahrenheit to Celsius on the temperature display, press and hold both set temperature keys simultaneously.



FAN SPEED

FAN SPEED + ~ Press this button to INCREASE the fan speed. The fan has ten speeds.

FAN SPEED - ~ Press this button to DECREASE the fan speed. The fan has ten speeds.

Note: When the fan speed reaches either the maximum or minimum speed, the fan will respond with 2 quick beep sounds to indicate this.




LOW BATTERY INDICATOR

- When the battery is at full charge, three black power bars are displayed.
- One or zero power bars displayed indicates the batteries need replacement.



TRANSMISSION SIGNAL

- This symbol is displayed on the screen when any button is pressed to indicate the signal was transmitted to the fan.
- A beep sound from the ceiling unit indicates the signal from the remote control was received by the fan.



VENT OPN/CLS

FAN AUTO

TEMP

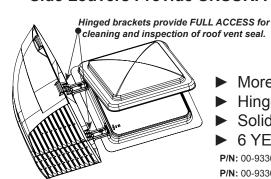




DELUXE Vent Cover! Twice The Vent Area Of Our Original Vent Cover!

EXCLUSIVE

Side Louvers Provide UNSURPASSED CROSS VENTILATION



More vent area than any other vent cover



Solid one-piece, sleek, aerodynamic design

6 YEAR Limited WARRANTY* - BEST in the Industry.

P/N: 00-933072 White P/N: 00-933073 Smoke P/N: 00-933074 Shell White (Almond) P/N: 00-933075 Black

THE MAXXFAN SOLUTION FOR RV VENTILATION

- Remote control models now include backup controls at ceiling A MaxxFan Exclusive!
- Fan runs with lid closed to circulate air (Ceiling Fan Mode)
- Lid Available in White or Smoke
- Flush mounted, easy to clean Keypad, controls fan speed, thermostat, air intake and exhaust
- Features a powerful 10-speed fan motor
- Provides over 900 Cubic feet of air per minute to keep you cool and comfortable
- Installs into all standard 14" x 14" RV roof openings
- 2-YEAR Limited WARRANTY with LIFETIME Limited **WARRANTY** on lid

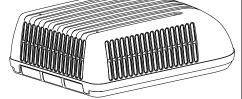
BOTH STANDARD AND DELUXE MAXXFANS ARE AVAILABLE IN MANUAL OR REMOTE CONTROL OPENING MODELS

Deluxe Models Manual Opening: Deluxe Models Electric Opening: P/N 00-05100K MaxxFan® White Lid P/N 00-07000K MaxxFan® White Lid (With Remote) P/N 00-06200K MaxxFan® Smoke Lid

P/N 00-07500K MaxxFan® Smoke Lid (With Remote)

TUFF/MAX A/C REPLACEMENT SHROUD

The LAST A/C SHROUD you will EVER have to BUY!



- Replaces Coleman®-Mach® 11,000, 13,500 and 15,000 BTU covers (Mach 1, Mach 3 and Mach 15 models)
- · Features built-in rear fin guard and extra tough, UV protected plastic
- LIFETIME Limited WARRANTY to original owner (proof of purchase required)* *Limited to replacement only by MAXXAIR

P/N: 00-325001 Polar White Tuff/Maxx®

*FAN/*MATE

Rain Cover for **High-Powered Ceiling Fans**

MAXXFAN

DELUXE MODEL

With BUILT IN RAIN SHIELD

- Model 850 (White) and Model 950 (Black) feature a 20% larger vent area for better fan performance
- Both models have a protective exhaust prevents screen debris and insects from entering into the fan area
- Both models have, louvers to prevent
- water from entering your RV Both models feature HINGE OPENING MOUNTING BRACKETS that provide easy access for cleaning and servicing of your fan

6-YEAR **limited WARRANTY*** P/N: 00-945003 Model 850 White Fan/Mate® P/N: 00-945004 Model 950 Black Fan/Mate®



MaxxAir products are protected by U.S. Patent Nos. 7,004,832; 5,897,435; D463,541; D679,796 and other Patents Pending.

CALL YOUR DEALER FOR DETAILS

AIRXCEL, INC. - RV Products Division / MAXXAIR • 3050 N. St. Francis St. • Wichita, KS 67219 • 316-832-3400